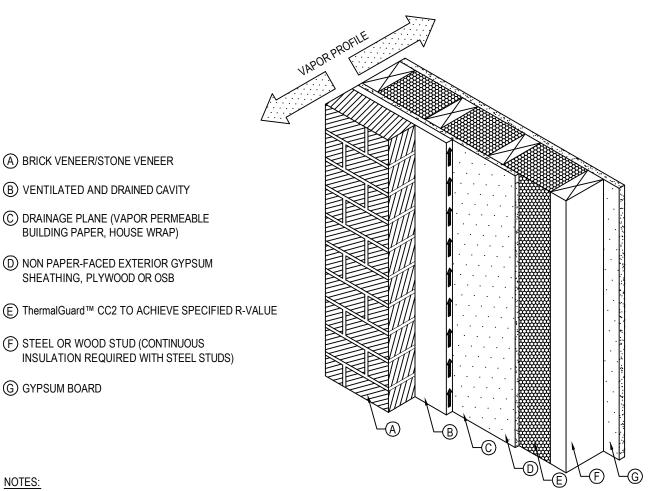




TOLL FREE: 1-877-358-1320

PHONE: (858) 450-0441 FAX: (858) 450-6881 http://spf.rhinolinings.com

CLOSED CELL CLIMATE ZONES 7 & 8



- INSTALLATION TO BE COMPLETED IN ACCORDANCE WITH MANUFACTURER'S SPECIFICATIONS.
- DO NOT SCALE DRAWING.

(G) GYPSUM BOARD

- THIS DRAWING IS INTENDED FOR USE BY ARCHITECTS. ENGINEERS. CONTRACTORS. CONSULTANTS AND DESIGN PROFESSIONALS FOR PLANNING PURPOSES ONLY. THIS DRAWING MAY NOT BE USED FOR CONSTRUCTION.
- 4. ALL INFORMATION CONTAINED HEREIN WAS CURRENT AT THE TIME OF DEVELOPMENT BUT MUST BE REVIEWED AND APPROVED BY THE PRODUCT MANUFACTURER TO BE CONSIDERED ACCURATE.
- 5. CONTRACTOR'S NOTE: FOR PRODUCT AND COMPANY INFORMATION VISIT www.CADdetails.com/info AND ENTER REFERENCE NUMBER 2314-020a.



2314-020a REVISION DATE 04/07/2015



TOLL FREE: 1-877-358-1320

PHONE: (858) 450-0441 FAX: (858) 450-6881 http://spf.rhinolinings.com

OPEN CELL CLIMATE ZONES 7 & 8

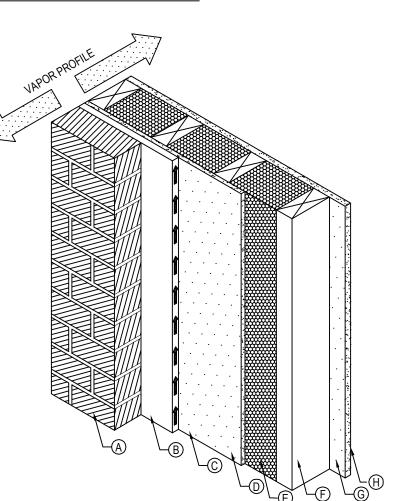
- (A) BRICK VENEER/STONE VENEER
- (B) VENTILATED AND DRAINED CAVITY
- © DRAINAGE PLANE (VAPOR PERMEABLE BUILDING PAPER, HOUSE WRAP)
- (D) NON PAPER-FACED EXTERIOR GYPSUM SHEATHING, PLYWOOD OR OSB
- © ThermalGuard™ OC.5 TO ACHIEVE SPECIFIED R-VALUE
- F STEEL OR WOOD STUD CAVITY
 (CONTINUOUS INSULATION REQUIRED WITH STEELSTUDS)
- (G) GYPSUM BOARD (IN NON-AIR CONDITIONED BUILDING CLASS I VAPOR RETARDER REQUIRED)
- oxplus Latex paint or class 1 vapor retarder paint

NOTES:

- 1. DEW POINT ANALYSIS RECOMMENDED BEFORE INSTALLATION.
- 2. INSTALLATION TO BE COMPLETED IN ACCORDANCE WITH MANUFACTURER'S SPECIFICATIONS.
- 3. DO NOT SCALE DRAWING.
- 4. THIS DRAWING IS INTENDED FOR USE BY ARCHITECTS, ENGINEERS, CONTRACTORS, CONSULTANTS AND DESIGN PROFESSIONALS FOR PLANNING PURPOSES ONLY. THIS DRAWING MAY NOT BE USED FOR CONSTRUCTION.
- 5. ALL INFORMATION CONTAINED HEREIN WAS CURRENT AT THE TIME OF DEVELOPMENT BUT MUST BE REVIEWED AND APPROVED BY THE PRODUCT MANUFACTURER TO BE CONSIDERED ACCURATE.
- CONTRACTOR'S NOTE: FOR PRODUCT AND COMPANY INFORMATION VISIT www.CADdetails.com/info AND ENTER REFERENCE NUMBER 2314-020.



2314-020 REVISION DATE 04/07/2015

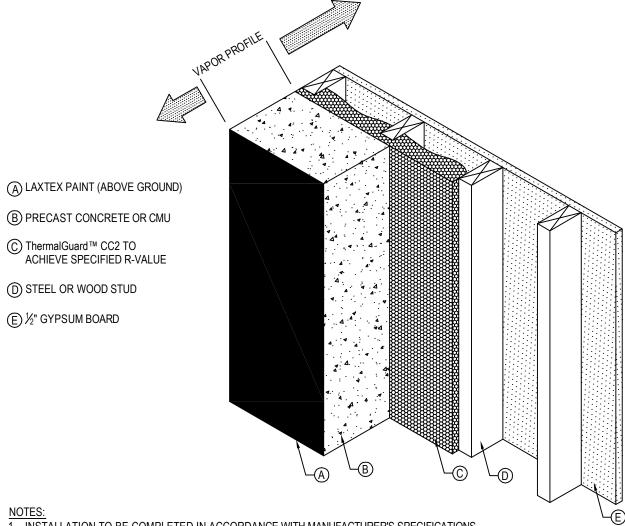




TOLL FREE: 1-877-358-1320

PHONE: (858) 450-0441 FAX: (858) 450-6881 http://spf.rhinolinings.com

CONCRETE WALL DETAIL



- INSTALLATION TO BE COMPLETED IN ACCORDANCE WITH MANUFACTURER'S SPECIFICATIONS.
- 2. DO NOT SCALE DRAWING.
- 3. THIS DRAWING IS INTENDED FOR USE BY ARCHITECTS, ENGINEERS, CONTRACTORS, CONSULTANTS AND DESIGN PROFESSIONALS FOR PLANNING PURPOSES ONLY. THIS DRAWING MAY NOT BE USED FOR CONSTRUCTION.
- 4. ALL INFORMATION CONTAINED HEREIN WAS CURRENT AT THE TIME OF DEVELOPMENT BUT MUST BE REVIEWED AND APPROVED BY THE PRODUCT MANUFACTURER TO BE CONSIDERED ACCURATE.
- CONTRACTOR'S NOTE: FOR PRODUCT AND COMPANY INFORMATION VISIT www.CADdetails.com/info AND ENTER REFERENCE NUMBER 2314-017.



2314-017 REVISION DATE 04/07/2015

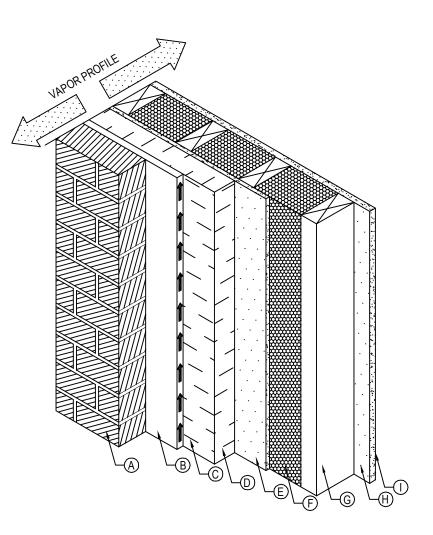


TOLL FREE: 1-877-358-1320

PHONE: (858) 450-0441 FAX: (858) 450-6881 http://spf.rhinolinings.com

FRAMED WALL WITH CONTINUOUS INSULATION

- (A) BRICK VENEER/STONE VENEER
- (B) VENTILATED AND DRAINED CAVITY
- © DRAINAGE PLANE (VAPOR PERMEABLE BUILDING PAPER, HOUSE WRAP)
- D EXTERIOR RIGID INSULATION EXTRUDED POLYSTYRENE, EXPANDED POLYSTYRENE, ISOCYANURATE, TO ACHIEVE SPECIFIED R-VALUE
- (E) NON PAPER-FACED EXTERIOR GYPSUM SHEATHING, PLYWOOD OR OSB
- (F) ThermalGuard™ OC.5 OR ThermalGuard™ CC2 TO ACHIEVE SPECIFIED R-VALUE
- © STEEL OR WOOD STUDS
- (H) 1/2" GYPSUM BOARD
- LATEX PAINT OR VAPOR SEMI-PERMEABLE TEXTURED WALL FINISH REQUIRED WITH ThermalGuard™ OC.5



NOTES:

- 1. INSTALLATION TO BE COMPLETED IN ACCORDANCE WITH MANUFACTURER'S SPECIFICATIONS.
- 2. DO NOT SCALE DRAWING.
- 3. THIS DRAWING IS INTENDED FOR USE BY ARCHITECTS, ENGINEERS, CONTRACTORS, CONSULTANTS AND DESIGN PROFESSIONALS FOR PLANNING PURPOSES ONLY. THIS DRAWING MAY NOT BE USED FOR CONSTRUCTION.
- 4. ALL INFORMATION CONTAINED HEREIN WAS CURRENT AT THE TIME OF DEVELOPMENT BUT MUST BE REVIEWED AND APPROVED BY THE PRODUCT MANUFACTURER TO BE CONSIDERED ACCURATE.
- CONTRACTOR'S NOTE: FOR PRODUCT AND COMPANY INFORMATION VISIT www.CADdetails.com/info AND ENTER REFERENCE NUMBER 2314-019.



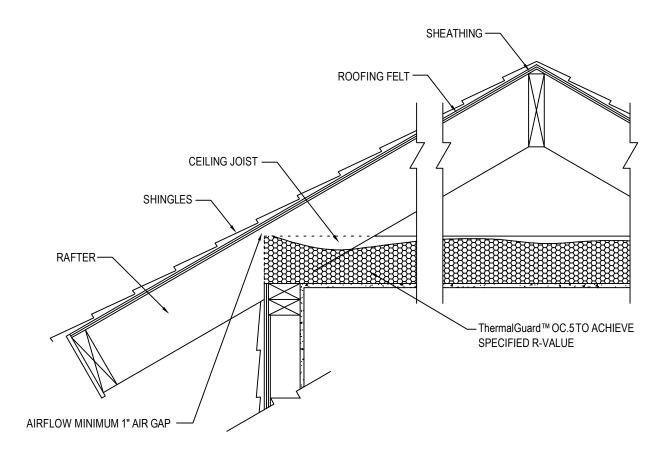
2314-019 REVISION DATE 04/07/2015



TOLL FREE: 1-877-358-1320 PHONE: (858) 450-0441

FAX: (858) 450-6881 http://spf.rhinolinings.com

STANDARD CEILING DETAIL



NOTES:

- 1. INSTALLATION TO BE COMPLETED IN ACCORDANCE WITH MANUFACTURER'S SPECIFICATIONS.
- 2. DO NOT SCALE DRAWING.
- 3. THIS DRAWING IS INTENDED FOR USE BY ARCHITECTS, ENGINEERS, CONTRACTORS, CONSULTANTS AND DESIGN PROFESSIONALS FOR PLANNING PURPOSES ONLY. THIS DRAWING MAY NOT BE USED FOR CONSTRUCTION.
- 4. ALL INFORMATION CONTAINED HEREIN WAS CURRENT AT THE TIME OF DEVELOPMENT BUT MUST BE REVIEWED AND APPROVED BY THE PRODUCT MANUFACTURER TO BE CONSIDERED ACCURATE.
- CONTRACTOR'S NOTE: FOR PRODUCT AND COMPANY INFORMATION VISIT www.CADdetails.com/info AND ENTER REFERENCE NUMBER 2314-014.



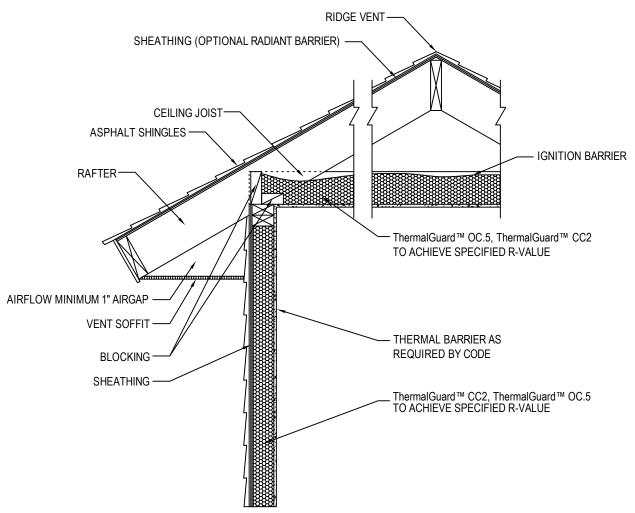
2314-014 REVISION DATE 04/07/2015



TOLL FREE: 1-877-358-1320

PHONE: (858) 450-0441 FAX: (858) 450-6881 http://spf.rhinolinings.com

TRADITIONAL CEILING DETAIL



NOTES:

- 1. INSTALLATION TO BE COMPLETED IN ACCORDANCE WITH MANUFACTURER'S SPECIFICATIONS.
- 2. DO NOT SCALE DRAWING.
- THIS DRAWING IS INTENDED FOR USE BY ARCHITECTS, ENGINEERS, CONTRACTORS, CONSULTANTS AND DESIGN PROFESSIONALS FOR PLANNING PURPOSES ONLY. THIS DRAWING MAY NOT BE USED FOR CONSTRUCTION.
- 4. ALL INFORMATION CONTAINED HEREIN WAS CURRENT AT THE TIME OF DEVELOPMENT BUT MUST BE REVIEWED AND APPROVED BY THE PRODUCT MANUFACTURER TO BE CONSIDERED ACCURATE.
- CONTRACTOR'S NOTE: FOR PRODUCT AND COMPANY INFORMATION VISIT www.CADdetails.com/info AND ENTER REFERENCE NUMBER 2314-015b.



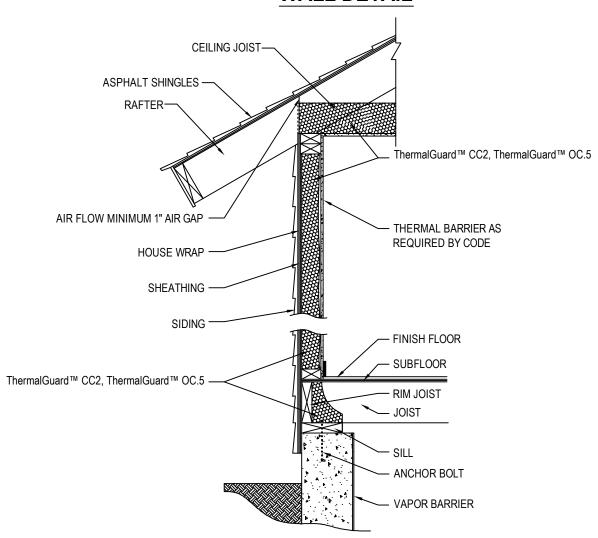
2314-015b REVISION DATE 04/07/2015



TOLL FREE: 1-877-358-1320

PHONE: (858) 450-0441 FAX: (858) 450-6881 http://spf.rhinolinings.com

WALL DETAIL



NOTES:

- 1. INSTALLATION TO BE COMPLETED IN ACCORDANCE WITH MANUFACTURER'S SPECIFICATIONS.
- 2. DO NOT SCALE DRAWING.
- 3. THIS DRAWING IS INTENDED FOR USE BY ARCHITECTS, ENGINEERS, CONTRACTORS, CONSULTANTS AND DESIGN PROFESSIONALS FOR PLANNING PURPOSES ONLY. THIS DRAWING MAY NOT BE USED FOR CONSTRUCTION.
- 4. ALL INFORMATION CONTAINED HEREIN WAS CURRENT AT THE TIME OF DEVELOPMENT BUT MUST BE REVIEWED AND APPROVED BY THE PRODUCT MANUFACTURER TO BE CONSIDERED ACCURATE.
- CONTRACTOR'S NOTE: FOR PRODUCT AND COMPANY INFORMATION VISIT www.CADdetails.com/info AND ENTER REFERENCE NUMBER 2314-016.



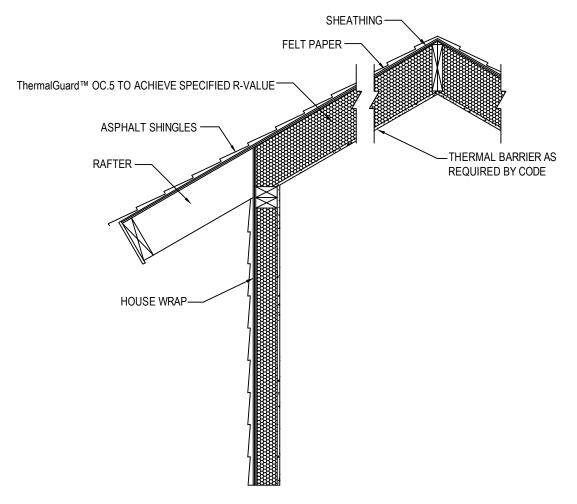
2314-016 REVISION DATE 04/07/2015



RHINO LININGS CORPORATION 9747 BUSINESSPARK AVE SAN DIEGO, CA 92131 TOLL FREE: 1-877-358-1320

PHONE: (858) 450-0441 FAX: (858) 450-6881 http://spf.rhinolinings.com

OPEN CELL FOAM CATHEDRAL CEILING DETAIL



NOTES:

- 1. INSTALLATION TO BE COMPLETED IN ACCORDANCE WITH MANUFACTURER'S SPECIFICATIONS.
- 2. DO NOT SCALE DRAWING.
- 3. THIS DRAWING IS INTENDED FOR USE BY ARCHITECTS, ENGINEERS, CONTRACTORS, CONSULTANTS AND DESIGN PROFESSIONALS FOR PLANNING PURPOSES ONLY. THIS DRAWING MAY NOT BE USED FOR CONSTRUCTION.
- 4. ALL INFORMATION CONTAINED HEREIN WAS CURRENT AT THE TIME OF DEVELOPMENT BUT MUST BE REVIEWED AND APPROVED BY THE PRODUCT MANUFACTURER TO BE CONSIDERED ACCURATE.
- CONTRACTOR'S NOTE: FOR PRODUCT AND COMPANY INFORMATION VISIT www.CADdetails.com/info AND ENTER REFERENCE NUMBER 2314-011.



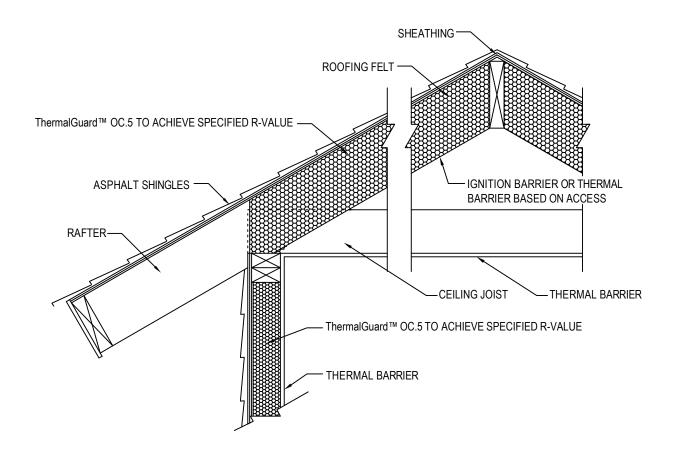
2314-011 REVISION DATE 04/07/2015



TOLL FREE: 1-877-358-1320 PHONE: (858) 450-0441 FAX: (858) 450-6881

http://spf.rhinolinings.com

NON-VENTED ATTIC DETAIL-OPEN CELL



NOTES:

- 1. INSTALLATION TO BE COMPLETED IN ACCORDANCE WITH MANUFACTURER'S SPECIFICATIONS.
- 2. DO NOT SCALE DRAWING.
- 3. THIS DRAWING IS INTENDED FOR USE BY ARCHITECTS, ENGINEERS, CONTRACTORS, CONSULTANTS AND DESIGN PROFESSIONALS FOR PLANNING PURPOSES ONLY. THIS DRAWING MAY NOT BE USED FOR CONSTRUCTION.
- 4. ALL INFORMATION CONTAINED HEREIN WAS CURRENT AT THE TIME OF DEVELOPMENT BUT MUST BE REVIEWED AND APPROVED BY THE PRODUCT MANUFACTURER TO BE CONSIDERED ACCURATE.
- CONTRACTOR'S NOTE: FOR PRODUCT AND COMPANY INFORMATION VISIT www.CADdetails.com/info AND ENTER REFERENCE NUMBER 2314-012.



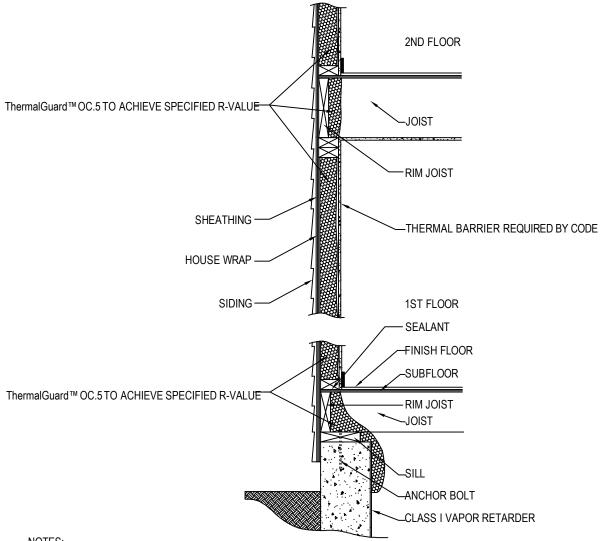
2314-012 REVISION DATE 04/07/2015



TOLL FREE: 1-877-358-1320

PHONE: (858) 450-0441 FAX: (858) 450-6881 http://spf.rhinolinings.com

OPEN CELL FOAM RIM JOIST DETAIL



NOTES:

- 1. INSTALLATION TO BE COMPLETED IN ACCORDANCE WITH MANUFACTURER'S SPECIFICATIONS.
- 2. DO NOT SCALE DRAWING.
- THIS DRAWING IS INTENDED FOR USE BY ARCHITECTS, ENGINEERS, CONTRACTORS, CONSULTANTS AND DESIGN PROFESSIONALS FOR PLANNING PURPOSES ONLY. THIS DRAWING MAY NOT BE USED FOR CONSTRUCTION.
- 4. ALL INFORMATION CONTAINED HEREIN WAS CURRENT AT THE TIME OF DEVELOPMENT BUT MUST BE REVIEWED AND APPROVED BY THE PRODUCT MANUFACTURER TO BE CONSIDERED ACCURATE.
- CONTRACTOR'S NOTE: FOR PRODUCT AND COMPANY INFORMATION VISIT www.CADdetails.com/info AND ENTER REFERENCE NUMBER 2314-013.



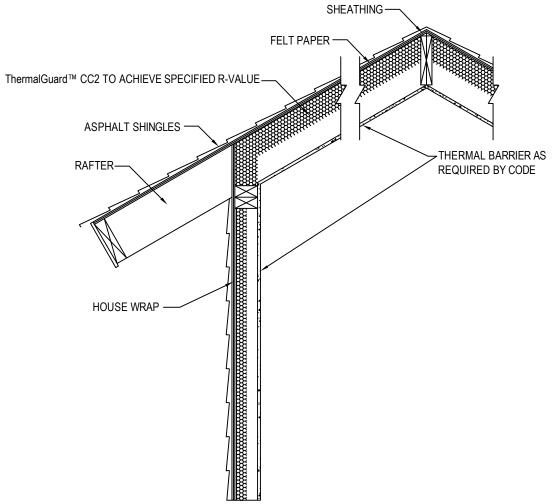
2314-013 REVISION DATE 04/07/2015



TOLL FREE: 1-877-358-1320

PHONE: (858) 450-0441 FAX: (858) 450-6881 http://spf.rhinolinings.com

CLOSED CELL FOAM CATHEDRAL CEILING DETAIL



NOTES:

- 1. INSTALLATION TO BE COMPLETED IN ACCORDANCE WITH MANUFACTURER'S SPECIFICATIONS.
- 2. DO NOT SCALE DRAWING.
- 3. THIS DRAWING IS INTENDED FOR USE BY ARCHITECTS, ENGINEERS, CONTRACTORS, CONSULTANTS AND DESIGN PROFESSIONALS FOR PLANNING PURPOSES ONLY. THIS DRAWING MAY NOT BE USED FOR CONSTRUCTION.
- 4. ALL INFORMATION CONTAINED HEREIN WAS CURRENT AT THE TIME OF DEVELOPMENT BUT MUST BE REVIEWED AND APPROVED BY THE PRODUCT MANUFACTURER TO BE CONSIDERED ACCURATE.
- CONTRACTOR'S NOTE: FOR PRODUCT AND COMPANY INFORMATION VISIT www.CADdetails.com/info AND ENTER REFERENCE NUMBER 2314-011a.



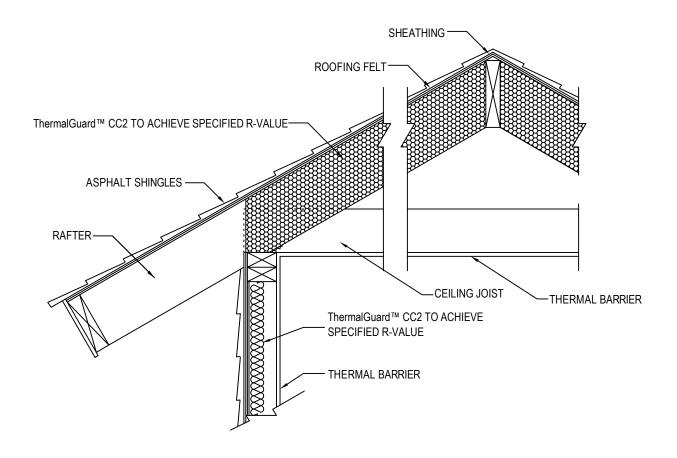
2314-011a REVISION DATE 04/07/2015



TOLL FREE: 1-877-358-1320 PHONE: (858) 450-0441

FAX: (858) 450-6881 http://spf.rhinolinings.com

NON-VENTED ATTIC DETAIL - CLOSED CELL



NOTES:

- INSTALLATION TO BE COMPLETED IN ACCORDANCE WITH MANUFACTURER'S SPECIFICATIONS.
- 2. DO NOT SCALE DRAWING.
- THIS DRAWING IS INTENDED FOR USE BY ARCHITECTS, ENGINEERS, CONTRACTORS, CONSULTANTS AND DESIGN PROFESSIONALS FOR PLANNING PURPOSES ONLY. THIS DRAWING MAY NOT BE USED FOR CONSTRUCTION.
- 4. ALL INFORMATION CONTAINED HEREIN WAS CURRENT AT THE TIME OF DEVELOPMENT BUT MUST BE REVIEWED AND APPROVED BY THE PRODUCT MANUFACTURER TO BE CONSIDERED ACCURATE.
- CONTRACTOR'S NOTE: FOR PRODUCT AND COMPANY INFORMATION VISIT www.CADdetails.com/info AND ENTER REFERENCE NUMBER 2314-012a.

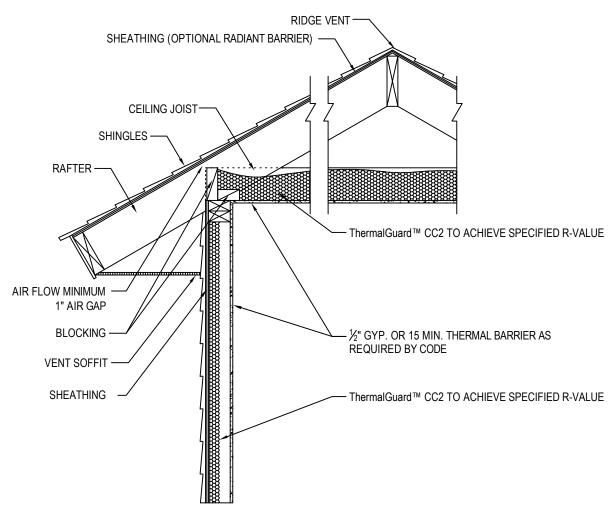


2314-012a REVISION DATE 04/07/2015



TOLL FREE: 1-877-358-1320 PHONE: (858) 450-0441 FAX: (858) 450-6881 http://spf.rhinolinings.com

CLOSED CELL FOAM TRADITIONAL CEILING DETAIL



NOTES:

- 1. INSTALLATION TO BE COMPLETED IN ACCORDANCE WITH MANUFACTURER'S SPECIFICATIONS.
- 2. DO NOT SCALE DRAWING.
- THIS DRAWING IS INTENDED FOR USE BY ARCHITECTS, ENGINEERS, CONTRACTORS, CONSULTANTS AND DESIGN PROFESSIONALS FOR PLANNING PURPOSES ONLY. THIS DRAWING MAY NOT BE USED FOR CONSTRUCTION.
- 4. ALL INFORMATION CONTAINED HEREIN WAS CURRENT AT THE TIME OF DEVELOPMENT BUT MUST BE REVIEWED AND APPROVED BY THE PRODUCT MANUFACTURER TO BE CONSIDERED ACCURATE.
- CONTRACTOR'S NOTE: FOR PRODUCT AND COMPANY INFORMATION VISIT www.CADdetails.com/info AND ENTER REFERENCE NUMBER 2314-015a.

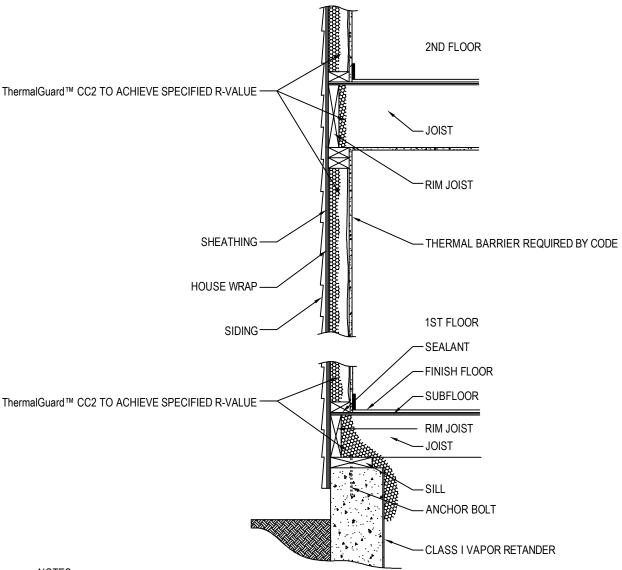


2314-015a REVISION DATE 04/07/2015



TOLL FREE: 1-877-358-1320 PHONE: (858) 450-0441 FAX: (858) 450-6881 http://spf.rhinolinings.com

CLOSED CELL FOAM RIM JOIST DETAIL



NOTES:

- 1. INSTALLATION TO BE COMPLETED IN ACCORDANCE WITH MANUFACTURER'S SPECIFICATIONS.
- 2. DO NOT SCALE DRAWING.
- 3. THIS DRAWING IS INTENDED FOR USE BY ARCHITECTS, ENGINEERS, CONTRACTORS, CONSULTANTS AND DESIGN PROFESSIONALS FOR PLANNING PURPOSES ONLY. THIS DRAWING MAY NOT BE USED FOR CONSTRUCTION.
- 4. ALL INFORMATION CONTAINED HEREIN WAS CURRENT AT THE TIME OF DEVELOPMENT BUT MUST BE REVIEWED AND APPROVED BY THE PRODUCT MANUFACTURER TO BE CONSIDERED ACCURATE.
- CONTRACTOR'S NOTE: FOR PRODUCT AND COMPANY INFORMATION VISIT www.CADdetails.com/info AND ENTER REFERENCE NUMBER 2314-013a.

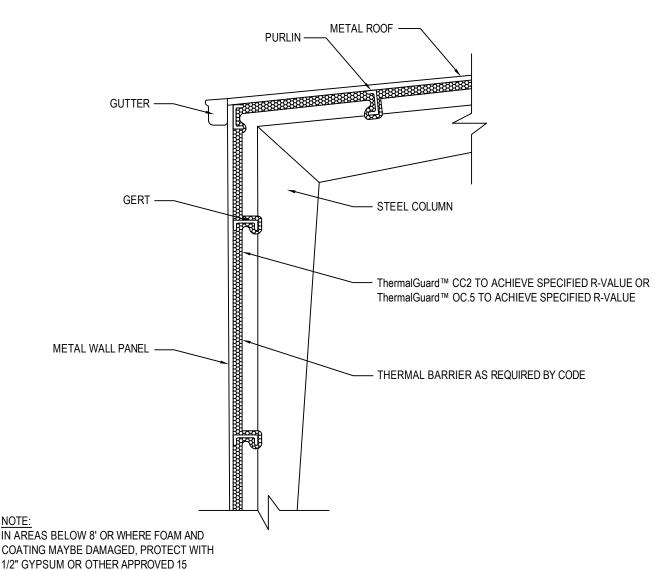


2314-013a REVISION DATE 04/07/2015



TOLL FREE: 1-877-358-1320

PHONE: (858) 450-0441 FAX: (858) 450-6881 http://spf.rhinolinings.com



NOTES

- 1. INSTALLATION TO BE COMPLETED IN ACCORDANCE WITH MANUFACTURER'S SPECIFICATIONS.
- 2. DO NOT SCALE DRAWING.

MINUTE THERMAL BARRIER.

- 3. THIS DRAWING IS INTENDED FOR USE BY ARCHITECTS, ENGINEERS, CONTRACTORS, CONSULTANTS AND DESIGN PROFESSIONALS FOR PLANNING PURPOSES ONLY. THIS DRAWING MAY NOT BE USED FOR CONSTRUCTION.
- 4. ALL INFORMATION CONTAINED HEREIN WAS CURRENT AT THE TIME OF DEVELOPMENT BUT MUST BE REVIEWED AND APPROVED BY THE PRODUCT MANUFACTURER TO BE CONSIDERED ACCURATE.
- CONTRACTOR'S NOTE: FOR PRODUCT AND COMPANY INFORMATION VISIT www.CADdetails.com/info AND ENTER REFERENCE NUMBER 2314-022.



2314-022 REVISION DATE 04/07/2015